The Role of Network Processors in Active Networks*

Andreas Kind, Roman Pletka, and Marcel Waldvogel

IBM Zurich Research Laboratory CH-8803 Rüschlikon, Switzerland {ank,rap,mwl}@zurich.ibm.com

Abstract. Network processors (NPs) implement a balance between hardware and software that addresses the demand of performance and programmability in active networks (AN). We argue that this makes them an important player in the implementation and deployment of ANs. Besides a general introduction into the relationship of NPs and ANs, we describe the power of this combination in a framework for secure and safe capsule-based active code. We also describe the advantages of offloading AN control point functionality into the NP and how to execute active code in the data path efficiently. Furthermore, the paper reports on experiences about implementing active networking concepts on the IBM PowerNP network processor.

1 Introduction

The ongoing convergence of voice, broadcast, and data networks leads to a demand for a novel flexible and high-performance packet-forwarding technology. Flexibility is needed for short development cycles and for the support of evolving protocols and standards, combined with the shift towards highperformance packet handling due to the increasing bandwidth demands. Today, packet handling is performed by application-specific integrated circuits (ASICs), field-programmable gate arrays (FPGAs), or general-purpose processors (GPPs). While ASICs have clear advantages in terms of performance, the hardware functions do not provide sufficient flexibility. In contrast, packet forwarding based on GPPs provides high flexibility, but insufficient performance because GPPs were not designed with packet forwarding in mind. Finally, FPGAs can be reprogrammed at gate level, combining features from ASICs and GPPs. However, high-level programmability of FPGAs still is very limited.

Network processors (NPs) are specifically designed processors for fast *and* flexible packet handling [2]. Typically based on an embedded processor complex with application-specific instructions and coprocessor support, NPs can achieve even higher-layer packet processing at line speeds of several Gb/s. Besides the

^{*} This is a significantly updated and extended version of a paper presented at ANTA 2002 [1]

instruction set, the entire design focuses on high-performance packet processing, including memory, hardware accelerators, bus, and I/O architecture.

NPs are well suited for most packet-processing tasks, ranging from content switching, load balancing, traffic conditioning, network security, and terminal mobility to active networks [2,3]. This paper focuses on the specific role of NPs in the application domain of ANs.

Recent work on security and management in ANs [4–6] has resulted in secure and manageable approaches to active networking. This paper argues that the remaining performance concerns can be addressed with NPs because their balance between hardware and software addresses the demand for high data-path performance without sacrificing programmability.

The remainder of the paper is structured as follows. The next section introduces NP architectures and their potential applications. The general benefits of NPs for implementing ANs is described in Section 3. The specific advantages of a concrete AN framework are shown in Section 4, and our experience from its implementation is presented in Section 5.

2 Network Processor Architectures

Compared with GPPs, NPs have much simpler arithmetic and caching units as their speed is achieved through parallel packet processing in multiple execution threads. In addition, common packet-handling functions, such as tree lookup, classification, metering, policing, checksum computation, interrupt and timer handling, bit manipulation, and packet scheduling, are frequently supported by coprocessors or specific functional hardware units. Moreover, NPs are often teamed with an embedded GPP for more complex tasks [3].

Depending on the location in the network (i.e., edge or core), NP architectures differ in terms of hardware design. The bus architecture as well as the size and type of memory units vary considerably between existing NPs. Edgetype NPs are better equipped for intelligent and often stateful packet processing, whereas core-type NPs focus on processing aggregated traffic flows rather than individual packets.

A main design decision with NPs is whether packet processing prefers the run-to-completion or the pipeline model [2, 3, 7]. The former dedicates a single thread to packet forwarding from the input interface to the packet switch interconnecting multiple NPs within a router and, likewise, from the switch to the output interface. Threads run on a fixed number of core processors, which share the memory units, such as lookup trees, instruction memory, and global packet buffers. An alternative to the run-to-completion model is the pipeline model. Here, the forwarding process is divided into different stages, and each stage is handled by another core processor with its own instruction memory [8].

2.1 Programmability

The NP hardware is typically combined with a horizontally layered software architecture (see Figure 1). On the lowest layer, the NP instruction set provides

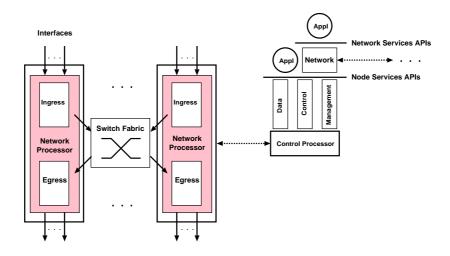


Fig. 1. Network processor programmability.

direct means for handling incoming packets. Development tools (e.g., compiler and debugger) support a standard software development approach for programming network processors already on this lowest layer. Many NPs allow access to the instruction memory from a separate control processor, enabling extension or update of the router functionality at runtime. The control processor is typically connected to the NP via an interprocess communication protocol, allowing control-plane packet exchange between the two processors.

On the control processor, application programming interfaces (APIs) provide an abstract view of the resources of the network node [9]. The APIs are dedicated to different data-plane, control-plane, and management-plane services of the NP (e.g., initialization, interface configuration, memory and address management, forwarding and address resolution, traffic engineering, classification, diagnostic, event logging, debugging) and can be used for developing portable network applications [2,3,10,11]. Also, the use of software allows services to break out of a single node and span the entire network. Network-wide services can be implemented in a simple and fast way, for instance using protocols from policy-based networking.

2.2 NP Applications

The use of NPs is beneficial in network applications and services which depend on high data rates as well as rapid development and deployment. In particular, the following application domains may benefit from NPs:

Content switching and load balancing. The client-server model of information access via HTTP, FTP, or multimedia streaming protocols is widespread today. For popular sites, a server may have to handle requests from many

clients with reasonable response times, which can quickly lead to server overload and network congestion. Content switching and load balancing address this problem by transparently distributing client requests across different servers [12, 13].

- **Traffic differentiation.** Quality of service (QoS) and traffic engineering approaches in IP networks require traffic differentiation based on classification, conditioning, and forwarding functions at edge and core routers [14, 15]. These functions increase data-plane processing and are likely to continue evolving in the future, requiring the flexibility provided by NPs.
- **Network security.** Because business and public institutions increasingly make use of the Internet, security functions, such as encryption, intrusion detection, and firewalling, are needed for their protection. The resulting increase in data-plane processing due to security functions provides further opportunities for NPs.
- **Terminal mobility.** The convergence of mobile and IP networks requires edge routers to support new network functions (e.g., tunneling [16] and bundling [17] of data streams between wireless end terminals and IP backbones). These protocols are likely to evolve in the near future. NPs help mobile-equipment manufactures to adjust their products to the latest standards much faster than with dedicated hardware-based solutions. An alternative software-based solution would not be able to support wire-speed forwarding combined with stateful high-layer packet processing.
- Active networking. In AN packets are no longer passively forwarded, but code carried in packets can actively influence the forwarding process at routers. They require not only significantly more data-plane processing, but can only be implemented if routers expose their state of operation and allow the reconfiguration of forwarding functions.

The focus in the rest of the paper is on the relationship between ANs and NPs.

3 General Advantages of NP-based ANs

The key idea of ANs [18] is to decouple network services from the networking infrastructure. This is achieved with *active packets* and *active nodes*. Active packets are extended data packets that are sent either from end-user applications, AN gateways, or network-management applications through an AN domain. They carry code for execution at traversed active nodes either directly or by reference. The latter requires a separate code-distribution mechanism to be in place.

Active nodes provide an execution environment (EE) for running active code. The EE controls the access to node resources (e.g., link state, routing table, and congestion status) and enables the creation of new active packets as well as the modification of the active packet currently being handled. In some systems, active packets can pick up or leave soft state. Typically, the EE is implemented as a virtual machine that interprets active programs represented in byte-code. This approach provides architecture neutrality and security because the virtual instruction set abstracts from the underlying proprietary router, and the execution of active code can be controlled as needed.

Unfortunately, the interpretation of byte-coded active programs significantly increases the processing overhead per packet. This demand for more performance cannot be addressed with hardware-based forwarding solutions. Routers implemented in ASIC or with FPGAs cannot provide the level of programmability required for active nodes. Next we discuss how some typical AN concepts can benefit in terms of performance and/or ease of development when implemented on a NP.

3.1 Capsule Approach

The capsule approach replaces the passive packets used today by small active packets carrying code that will be executed on each node along their path. In addition to the executable byte-code in active packets, user data can also be embedded in these capsules. This approach introduces a novel dimension in networking because the behavior of a packet is a direct result of the computations executed on the node and can go as far as the creation of new packets. However, some security constraints have to be fulfilled that limit the potential of such an approach. The SNAP (safe networking with active packets) language [19] introduces a byte-code language that is safe with respect to network-resource usage (resource conservation) and evaluation isolation.

Capsules are typically small due to the MTU limitation and based on a simple instruction set. Execution of the capsule thus is inherently conservative in its memory usage and as such can be easily implemented on NPs with limited memory. A clear advantage of not having to revert to a GPP is reduced delay between packet arrival and program execution as well as high execution speed with full and fast access to the router state. In certain circumstances capsules can even benefit from just-in-time compilation and subsequent execution in native NP instructions [20].

3.2 Plugin Approach

Active code does not necessarily have to be inserted in active packets, because a URL-like pointer can be sufficient [21]. This approach pays off when the code is large and will need to be executed repeatedly.

When this plugin approach is seen from a NP point of view, two options for the installation of the active code component exist. If the component contains a performance-critical code segment with the purpose of extending the forwarding code, it has to be linked dynamically into the already existing forwarding code on the NP. This may be in the form of either interpreted byte-code for a preinstalled virtual machine or native core processor code.

If the downloaded component is dedicated to network control or management, it can be linked into an EE at the control processor (CP) instead. In this case, the APIs at the control processor can greatly simplify the mapping of the functions that can be used by active programs to the functions actually available on the NP. For instance, a Diffserv [14] plug-in component can directly use the service APIs for dynamic creation and deletion of classifier rules, traffic markers, and traffic shapers.

3.3 Application-Level Multimedia Filtering

In unicast scenarios with peer-to-peer communication between end users, it is possible to negotiate or sense optimum sending rates. However, in multicast scenarios, network resources are difficult to use effectively because the bandwidth up to a congested router may be partially wasted. Positioning application-level packet filters in multicast trees (e.g., preferential dropping of MPEG B-frames) can result in a much better overall link utilization while preserving quality.

It has been proposed that ANs perform application-level multimedia filtering [22], where filters are injected into a network so that an optimum reservation tree is created. The hardware classifiers provided by NPs as well as the corresponding classifier APIs at the control-processor level would make it very easy to implement application-level multimedia filtering.

3.4 Network Management

Active networking for network management [23] results in significantly fewer implementation problems because only few active packets are injected into a network. In general, the forwarding of network-management packets is not time-critical as monitoring and configuration tasks operate on a larger time scale than control- or data-plane tasks. NPs typically provide mechanisms to direct such non-performance-critical packets to the control processor (e.g., using IP header options).

The control processor is equipped with APIs to support typical networkmanagement operations, such as querying and configuring the network nodes. However, active packets sent out for network management-purposes are not used to set and obtain node parameters only, but may include in the code they execute some intelligence for preprocessing and aggregating information from several managed nodes before sending it back to the management station. Such a distributed approach to network management can prevent management stations from becoming overwhelmed with messages, and ensures that the load incurred due to network-management traffic remains low.

4 Advantages of an NP-based AN Framework

The advantages of NPs for implementing and deploying ANs have been described in general terms in the previous section. This section introduces a flexible and generic framework for active networking that matches the functionality provided by NPs in order to exemplify the power of the NP/AN relationship.

The goal of this framework is to enable new networking functionality (i.e., focused on QoS support) which can be dynamically deployed while maintaining

architecture neutrality. Therefore our framework relies on a capsule-based approach providing flexible and fast execution of active packets in the data path but also allows active code to be stored on active nodes. Most programming languages are unpredictable in terms of resource consumption and therefore inappropriate for safe active networking. A suitable active-networking programming language needs to trade off functionality for flexibility while taking into account security. From the considerable number of security issues entailed by ANs we derive the following requirements such an approach has to comply with.

- **Safe byte-code language.** Architectural neutrality, intrinsic safety properties (intrinsic bounds on CPU, memory, and networking bandwidth), and applicability of the language to current and future application domains are prime criteria when designing or choosing the language.
- **Resource bound.** Resources need to be bounded along two axis: per-node resources and the number of nodes/links the packet will visit.
- Safety levels: An appropriate safety hierarchy monitors control-plane and dataplane activities. The handling of active-networking packets is divided into six safety levels as is shown in Table 1. The means for data-plane safety are given through the byte-code language. Safety levels 3–5, called the higher safety levels (HSLs), require admission control at the edge of the network using policies depending on the network needs. This also enables easy accounting and charging for active packets. Adding and removing dynamic router services requires a public-key infrastructure for integrity and authentication of active code. Alternatively, higher-level packets can be filtered or, better, disabled for a certain domain only.
- Sandbox environment: Any active byte-code is executed in a safe environment called the active networking sandbox (ANSB). Information exchange with the router is protected by so-called router services.
- Router services: Router services dynamically enhance router functionality to overcome limitations of the byte-code instructions. They can be static, i.e., defined as op-codes in the byte-code language (e.g., IP address lookup, interface enumeration, flow queue management, or congestion status information), or dynamic (e.g., installation of active code into the ANSB for active queue management (AQM) or scheduling, policy manipulation using a dynamically loaded router service). Dynamic router services are usually tailored to networking tasks with a focus on control-plane functionality, and take significantly more time to execute than normal byte-code instructions do. Therefore, router services belong to the set of instructions with a safety level higher than 1. The installation of new router services is restricted to safety level 5. Such an active packet contains the context for which the new service is applicable, and the code section to be installed is given in the packet's payload.
- **Routing:** Active packets will not interfere with routing protocols. Alternative routes can be proposed by router services as long as the corresponding entries are defined in the local routing table.

8

Safety	Allowed network functionality	Packet and router requirements
level		_
5	Dynamic router services (active	Authentication of active packets
	code): registering new router	needed using a public-key
	services	infrastructure.
4	Complex policy insertion and	Admission control at the edge of the
	manipulation	network; trusted within a domain.
3	Simple policy modification and	Running in a sandbox environment,
	manipulation	limited by predefined rules and
		installed router services.
2	Creation of new packets and	Sandbox environment based on the
	resource-intensive router services	knowledge of the instruction
	(lookups etc.)	performance.
1	Simple packet byte-code	Safety issues solved by restrictions in
		the language definition and the use of
		a sandbox.
0	No active code present in packets	Corresponds to traditional
		packet-forwarding process.

Table 1. Safety hierarchy in active networks.

In general, we distinguish between safety and security. Safety is given through the definition of the byte-code language itself, the safety hierarchy, and the safe EE for active code. The goal of safety is to reduce risks to the level of traditional IP networks. Security can only be provided by additional network security services including cryptography, authentication, and integrity mechanisms, used to protect the code executed at higher safety levels. This combination achieves both fast packet forwarding in the data path and secure and programmable control-path.

5 Implementation Experience

5.1 Offloading of AN Functionality

Note that the traditional NP control point (CP) does not necessarily run on the same GPP as the ANSB and that it even makes sense to separate or dynamically offload AN functionality. For example, the CP can run on the external GPP while the higher safety levels of the ANSB are offloaded to the embedded PowerPC (ePPC) available on the PowerNP. The ANSB obtains resources and behavior bounds¹ assigned by the CP and administrates them autonomously. Given the distributed layout, which enhances the robustness of the architecture, this is certainly the preferred model. Figure 2 gives an overview of the model based on

¹ The behavior bound consists of a classifier describing to whom the service will be offered, a traffic specification (e.g., sender Tspec), and a resource bound vector that characterizes the maximum resource usage of the router service.

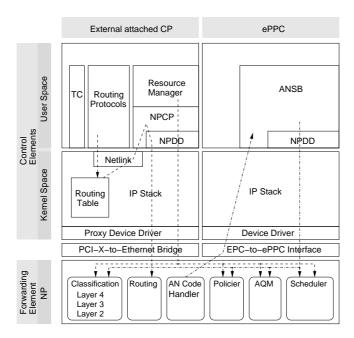


Fig. 2. Architectural overview of the implementation when the ANSB is offloaded to the ePPC.

an IBM PowerNP 4GS3 network processor. In the current implementation, both the CP and the ePPC run a Linux 2.4.17 kernel.

In contrast with a standard Linux router without NP, routing and MAC information maintained in the Linux kernel are automatically mirrored to the NP by the NP control point (NPCP) task, enabling the direct use of many standard control-plane applications. NPCP uses the NP APIs provided by the NP device driver (NPDD). These APIs are also used by NP-aware applications, e.g., a resource manager setting up QoS parameters (e.g., Diffserv over MPLS, flow control).

The AN part is separated from the CP as follows. Safety levels 0 and 1 are handled by the active-networking code handler in the data path of the NP. All higher safety levels are offloaded to the ANSB on the ePPC. The ANSB then provokes NPDD API calls for configuring the NP within the configured policies attributed to the ANSB.

5.2 Packet Definition

Our approach sits directly on top of the networking layer, utilizes the router alert IP header option to indicate active packets, and inserts an active header and code between the IP header and payload. Our approach is a dialect of the approach first introduced by Moore [19] and his SNAP active networking

9

IP src address			
IP dst address			
Options			
Ver	Flags	Port	
Ingres	s entry	Egress entry	
Code	e size	Memory size	
Heap pointer		Stack pointer	
Memory M			
Code section C_0			
Payload			

10 Andreas Kind, Roman Pletka, and Marcel Waldvogel

Fig. 3. Active packet including parts of the IP header. Ingress and egress entry points point to the corresponding starting points in the code section, C_0 . Heap and stack pointers indicate the current positions in the memory section, M.

language [24] which allows limited backward loops while still maintaining the safety properties [20]. This approach is downward-compatible, as SNAP-unaware routers will just treat the packet according to safety level 0 and forward them as normal IP packets.

The active packet header (Figure 3) consists of several fields that sum up to 16 bytes. The 4-bit version field denotes the version of the SNAP language and is equal to 2. The 12-bit flag header is divided into two 6-bit fields that hold information on the safety levels of the active packet. The first is the initially assigned safety level (IASL) and contains the safety levels in which the packet operates according to the creator of the packet. The second holds the domain-specific safety levels (DSSL) representing the safety levels applicable in the current domain. They are set by packet classification at the ingress of a domain, and remain valid for the entire path through the domain. This mechanism allows a temporary reduction of the safety level within a given domain. The port field corresponds to the port field in the transport-layer protocols (i.e., UDP, TCP) and is kept for reasons of compatibility with the original SNAP packet definition. Hence, active packets can act as a new transport protocol.

The NP-based router architecture, which is no longer centralized as NPs can reside on each blade, divides packet processing into two stages: Ingress processing directs packets from the physical interface to the switch, and egress processing does the reverse. Forwarding and classification decisions are usually taken on the ingress, whereas the egress is mainly involved in packet scheduling. This implies that the processing of an active packet can be performed on the ingress as well as the egress side. Consequently, two entry points have to be maintained. If the router has a centralized processing unit (e.g., software-based Linux router) the egress code is best placed directly after the ingress code. Such a router can ignore the egress entry point and execute all active code beginning at the ingress entry point and falling through to egress processing.

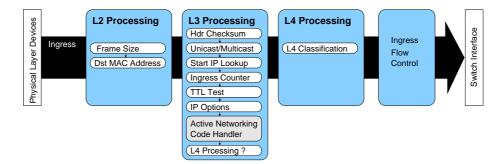


Fig. 4. Ingress data-path processing on a network processor.

Heap and stack elements are 32 bits in size, and instructions are encoded in 16 bits. The instruction set is further divided into a 7-bit opcode and an 9-bit immediate argument. To minimize data swapping during active packet execution, the memory section of the packet is situated between the packet header and the active-code section (Figure 3). In our case the memory section has a maximum size of 128 bytes. The packet payload delivered to an application remains at the end of the packet and can also be seen like a ROM by the active code. By moving the heap and stack into one memory section that is being fixed when the packet is built, more complex error handling (stack overflow) arises but achieves significant improvements that speed up the execution of active packets in an NP.

For deep packet processing, NPs usually handle packet data in blocks of 64 bytes (pages). Hence, branch decisions in data-path active code encounter an additional penalty if the branch target does not lie in the current page. Forward branches require the chained list of pages to be traversed because the location of pages that have not yet been loaded is unknown. Backward branching can load the correct page immediately, as a page history is maintained.

5.3 Data-Path Elements

This section discusses the integration of the active code into the existing datapath processing. The functional behavior of the forwarding code is shown in Figure 4 for the ingress and in Figure 5 for the egress part.

As soon as active packets have been correctly identified in the layer-3 forwarding code (cf. Figure 4) their processing continues in the active-networking code handler. Depending on their functionality, they still might traverse layer-4 processing later. This is the case for HSL-active packets, which require layer-4 classification at domain ingress nodes. The egress part is much simpler as there is no layer-4 classification, and active packet processing can immediately start at dispatch time. HSL-active packets have to be classified already on the ingress side (result is kept in the DSSL field) to avoid unnecessary redirection to the ingress. AQM can be provided on the ingress and/or egress by flow control mech-

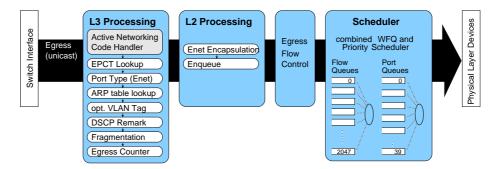


Fig. 5. Egress data-path processing on a network processor.

anisms which provide congestion feedbacks signals (i.e., packet arrival rates and queue lengths).

5.4 Control-Path Elements

HSL-active packets can fulfill control-path tasks. These packets require layer-4 classification and verification of the IASL and DSSL done by the activenetworking code handler. Matching packets are then redirected to the ANSB on the ePPC. As can be seen in Figure 4, classification takes place only at ingress and redirection is initiated from there. Possible actions are the deposition of active code (safety level 5) and classifier updates (safety levels 3 and 4) within the behavior bounds. Finally, the ANSB translates updated information (e.g., classifier) into NPDD API calls to reconfigure the NP accordingly. Tasks such as routing and interface management are still maintained by the traditional CP as shown in Figure 2.

6 Conclusion

Despite evident advantages of active-networking technology, ANs still lack the support in mainstream networking products. Many vendors fear that the safety and performance of their platforms will be compromised while other vendors using ASICs are prevented from implementing the flexibility required for ANs. Network processors fill the gap by enabling high performance and flexibility.

The paper shows in general and in the context of a specific AN framework that the implementation and deployment of ANs can benefit from network processor technology. The advantages are linked to improved performance and simplified development.

The specific NP framework for demonstrating the beneficial AN/NP relationship allows to tap the power of ANs without sacrificing the safety of traditional IP networking. The main security and safety advantages result from the combination of a byte-code language with intrinsic safety properties, a lean 6-level

13

safety hierarchy enabling control-plane functionalities and persistent active code in active nodes, a sandbox environment for code execution, and off-loading of active-networking functionality from the control point to the NP's GPP processor. This isolation provides a physical barrier in our implementation between the packet-processing core of the NP (i.e., the embedded processor complex), the ePPC running the active networking sandbox, and the control and management functions provided by the control point GPP. We believe that this approach will lead to a wider acceptance of AN in networking devices.

References

- Andreas Kind. The role of network processors in active networks. In Proceedings of the First International Workshop on Active Network Technologies and Applications (ANTA 2002), Tokyo, Japan, March 2002.
- R. Haas, C. Jeffries, L. Kencl, A. Kind, B. Metzler, R. Pletka, M. Waldvogel, L. Freléchoux, and P. Droz. Creating advanced functions on network processors: Experience and perspectives. *IEEE Network*, 17(4), July 2003.
- J. Allen, B. Bass, C. Basso, R. Boivie, J. Calvignac, Gordon Davis, Laurent Freléchoux, M. Heddes, A. Herkersdorf, A. Kind, J. Logan, M. Peyravian, M. Rinaldi, R. Sabhikhi, M. Siegel, and M. Waldvogel. IBM PowerNP network processor: Hardware software and applications. *IBM Journal of Research and Development*, 47(2/3):177–194, March/May 2003.
- 4. S. Murphy, E. Lewis, R. Puga, R. Watson, and R. Yee. Strong security for active networks. *Proceedings of IEEE OPENARCH '01*, pages 63–70, April 2001.
- D. S. Alexander, P. B. Menage, A. D. Keromytis, W. A. Arbaugh, K. G. Anagnostakis, and J. M. Smith. The price of safety in an active network. *Journal of Communications and Networks*, 3(1):4–18, March 2001.
- 6. M. Brunner, B. Plattner, and R. Stadler. Service creation and management in active telecom networks. *Communications of the ACM*, 44(4):55–61, April 2001.
- P. Crowley, M. E. Fiuczynski, J.-L. Baer, and B. N. Bershad. Characterizing processor architectures for programmable network interfaces. In *Proceedings of the* ACM International Conference on Supercomputing, pages 54–65, May 8–11, 2000.
- M. Venkatachalam, P. Chandra, and R. Yavatkar. A highly flexible, distributed multiprocessor architecture for network processing. *Computer Networks*, 41(5):563–586, April 2003.
- 9. Network Processing Forum. http://www.npforum.org/.
- J. Biswas, A. Lazar, J. Huard, K. Lim, S. Mahjoub, L. Pau, M. Suzuki, S. Torstensson, W. Wang, and S. Weinstein. The IEEE P1520 standards initiative for programmable network interfaces. *IEEE Comm. Mag.*, 36(10):64–70, October 1998.
- S. Denazis, K. Miki, J. Vicente, and A. Campbell. Designing interfaces for open programmable routers. In *Proceedings of International Working Conference on Active Networks*, pages 13–24, July 1999.
- Z. Genova and K. Christensen. Challenges in URL switching for implementing globally distributed Web sites. In *Proceedings of the Workshop on Scalable Web* Services, pages 89–94, August 2000.
- L. Kencl and J.-Y. Le Boudec. Adaptive load sharing for network processors. In Proceedings of INFOCOM '02, June 2002.
- S. Blake, D. Blake, M. Carlson, E. Davies, Z. Wang, and W. Weiss. An Architecture for Differentiated Services. RFC 2475, IETF, December 1998.

- 14 Andreas Kind, Roman Pletka, and Marcel Waldvogel
- E. Rosen, A. Viswanathan, and R. Callon. Multiprotocol Label Switching Architecture. RFC 3031, IETF, January 2001.
- The 3rd Generation Partnership Project (3GPP). http://www.3gpp.org, March 2002.
- R. Stewart, Q. Xie, K. Morneault, C. Sharp, H. Schwarzbauer, T. Taylor, I. Rytina, M. Kalla, L. Zhang, and V. Paxson. Stream Control Transmission Protocol. RFC 2960, IETF, October 2000.
- D. L. Tennenhouse and D. J. Wetherall. Towards an active network architecture. ACM Computer Communication Review, 26(2):5–18, April 1996.
- J. T. Moore. Safe and efficient active packets. Technical Report MS-CIS-99-24, University of Pennsylvania, October 1999.
- 20. A. Kind, R. Pletka, and B. Stiller. The potential of just-in-time compilation in active networks. *Proceedings of IEEE OPENARCH '02*, June 2002.
- R. Keller, L. Ruf, A. Guindehi, and B. Plattner. PromethOS: A dynamically extensible router architecture supporting explicit routing. In *Proceedings of Int.* Working Conf. on Active Networks IWAN, pages 20–31, December 2002.
- I. Busse, S. Covaci, and A. Leichsenring. Autonomy and decentralization in active networks: A case study for mobile agents. In *Proceedings of International Working Conference on Active Networks*, pages 165–179, 1999.
- B. Schwartz, W. Zhou, A. Jackson, W. Strayer, D. Rockwell, and C. Partridge. Smart packets for active networks. In *Proceedings of IEEE OPENARCH '99*, March 1999.
- J. T. Moore, M. Hicks, and S. Nettles. Practical programmable packets. In Proceedings of INFOCOM '01, April 2001.